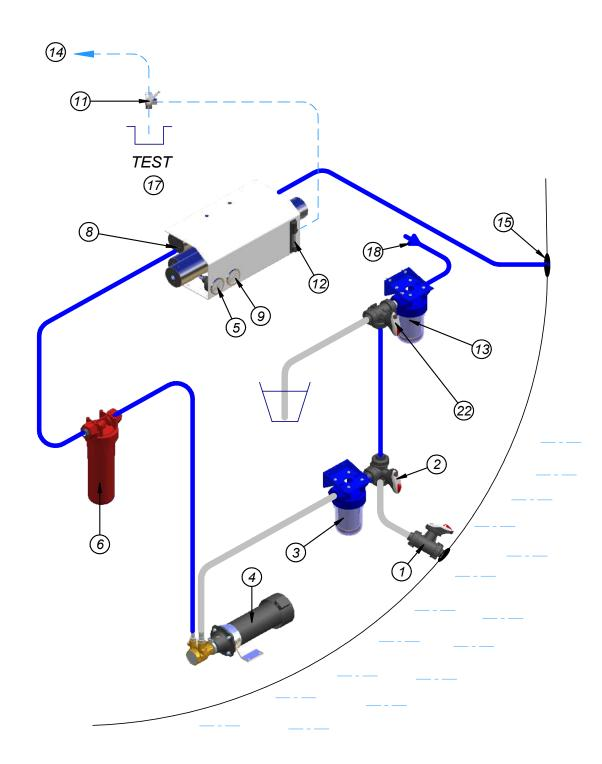


SPLASH 25

By Eco-sistems watermakers Carrer d'Horta 22 – 08203 Sabadell – Spain www.eco-sistems.com +34 647 219 510 export@eco-sistems.com

SPECS SPLASH 25 Installation, packing list, dimensions, and options

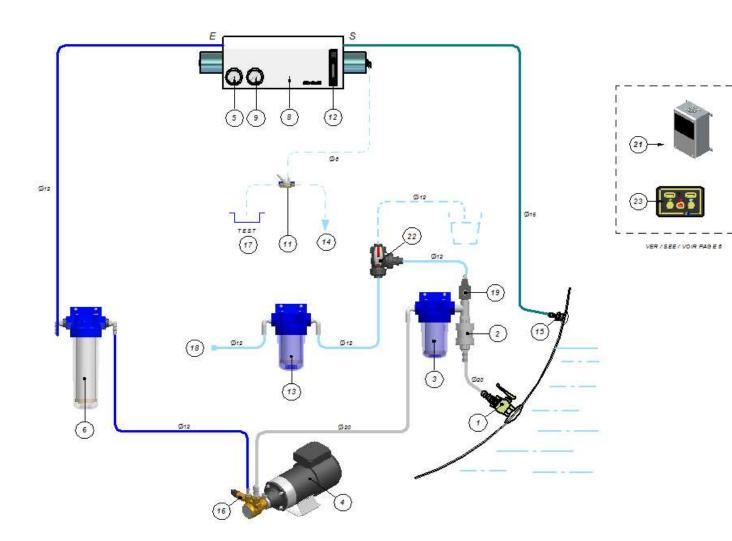


SPLASH 25 – 12 / 24 V INSTALLATION

SYSTEM COMPONENTS

- 1. Seacock valve to uptake the sea water
- 2. Three way valve
- 3. Washable strainer filter
- 4. Low pressure booster pump 12/24V DC motor
- 5. Low pressure gauge
- 6. 5 microns filter container
- 8. High pressure pump with energy recovery INTEGRAL CERAMIC
- 9. High pressure gauge
- 11. (OPTIONAL) Three ways valve for the produced water
- 12. Produced water flowmeter
- 13. (OPTIONAL) Anti CI carbon filter.
- 14. Produced water output to the tank
- 15. Brine discharge thru-hull
- 17. Direct produced water output TEST
- 18. Boat freshwater input
- 22. (OPTIONAL) Three-way valve for wintering

SPLASH 25 – 12 / 24 V INSTALLATION WITH AUTOMATIC FRESH FLUSH



SPLASH-25 12/24V DC (WITH FRESH FLUSH)

SYSTEM COMPONENTS

- 1. Seacock valve to uptake the sea water
- 2. Three way valve
- 3. Washable strainer filter
- 4. Low pressure booster pump 12/24V DC motor
- 5. Low pressure gauge
- 6. 5 microns filter container
- 8. High pressure pump with energy recovery INTEGRAL CERAMIC
- 9. High pressure gauge
- 11. (OPTIONAL) Three ways valve for the produced water
- 12. Produced water flowmeter
- 13. (OPTIONAL) Anti CI carbon filter
- 14. Produced water output to the tank
- 15. Brine discharge thru-hull
- 17. Direct produced water output TEST
- 18. Boat freshwater input
- 19. Fresh flush solenoid valve
- 21. (OPTIONAL) Automatic flushing control box
- 22. (OPTIONAL) Three way valve for wintering
- 23. (OPTIONAL) Remote control panel

SPLASH 25 - 12 / 24 V **PACKING LIST**



SPLASH 25




STRAINER FILTER SET



LOW PRESSURE FILTER SET



LOW PRESSURE PUMP



HOSE CLEAR BRAID Ø20



HOSE 1/2 BLUE



TUBE Ø6 x 4 BLUE





10- HOSE CLAMP Ø12/22



CONNECTOR Ø6 TUBE 1/4 BSP PLASTIC



2- ADAPTER 1/2 BSP

1/2 BARB PLSTIC

FILTER WRENCH

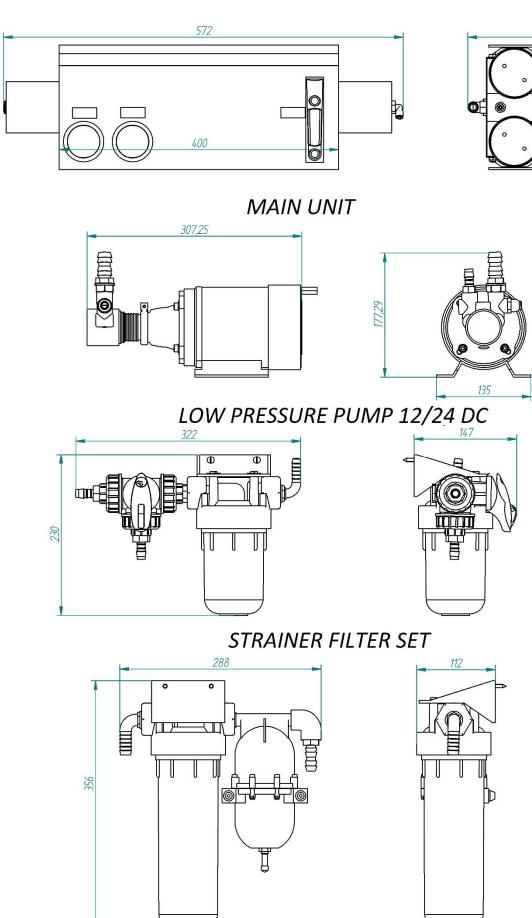
SPLASH 25 – 12 / 24 V DIMENSIONS

240

0

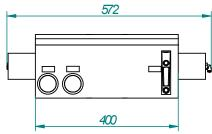
Ę

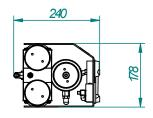
178



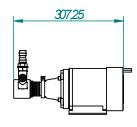
LOW PRESSURE FILTER

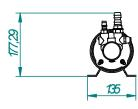
SPLASH 25 – 12 / 24 V DIMENSIONS WITH AUTOMATIC FRESH FLUSH



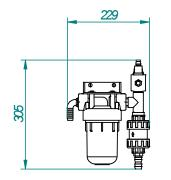


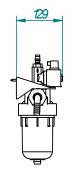
MAIN UNIT

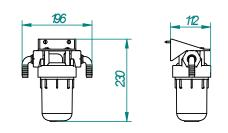




MOTORPUMP 12/24 V DC

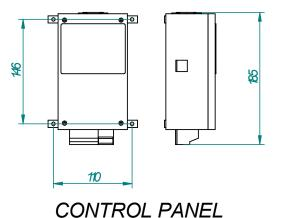






SEA STRAINER FILTER

CARBON FILTER



SPLASH 25 – 12 / 24 V SPECS



Electrical specifications

- > 250 W Motor 12v DC consumption: 13 Amps, 160 W*
- > 250 W Motor 24v DC consumption: 7 Amps, 160 W*
- ➢ Average consumption per litre: 6,4W*

*The consumption is estimated and might have some variation depending on the water temperature, salinity and system installation.

Other specifications

- > Booster pump minimum inlet pressure: +0,05 bar
- ➤ Booster pump outlet pressure: 7,5 9,5 bar
- ➢ High pressure pump outlet pressure: 40 − 55 bar
- ➢ Feed flow: 350 litres /hour
- > Average effective production: 25 litres / hour (+/- 10%)
- ➢ Conversion: 8 %
- Rejected/permeated ratio: 9 : 1
- Membrane type: 25/21 SPECIAL

SPLASH 25 – 12 / 24 V COMPONENTS' WEIGHT

COMPONENTS	WEIGHT
High pressure pump	14 KG
Motor set	7 KG
Stainer filter set	1.2 KG
Low pressure filter set	1 KG
Carbon filter set	1.2 KG

BASIC MODEL

- Automatic pressure regulation
- Energy recovery high pressure pump
- Integrated membranes to the high pressure pump without high pressure pipes

- **Manual fresh flush:** you would only turn a valve into the correct position to perform a fresh flush or pass into production mode. To complete the installation kit, you can add a carbon filter to connect the fresh flush to the hydraulic circuit of the boat to use the water from the main tank.

- Hydraulic indicators: Flowmeter, low pressure gauge, high pressure gauge

OPTIONS

Carbon filter

With the carbon filter you can perform a fresh flush with the water from the tank, by only turning a valve.





Automatic fresh flush

With this option you can perform a fresh flush by only pressing a button. The kit includes a solenoid valve, carbon filter and a control panel.

SPLASH 25 – 12 / 24 V OPTIONS



Remote control

Start, flush, and stop the unit from an easy access point **only** available with automatic fresh flush option.

Wintering valve

This valve allows you to winterize your unit the easiest way possible.





Three-way production valve

You can send the produced water to the tank or to the kitchen.

Maintenance kit

In this kit you will find all the spares you need to for one year navigation.

It includes two 5 microns filters, one rotary vane pump, one carbon filter (if installed) and 250 g of membrane conservative.

