

### WATER-PRO MODULAR B-60

#### By Eco-sistems watermakers

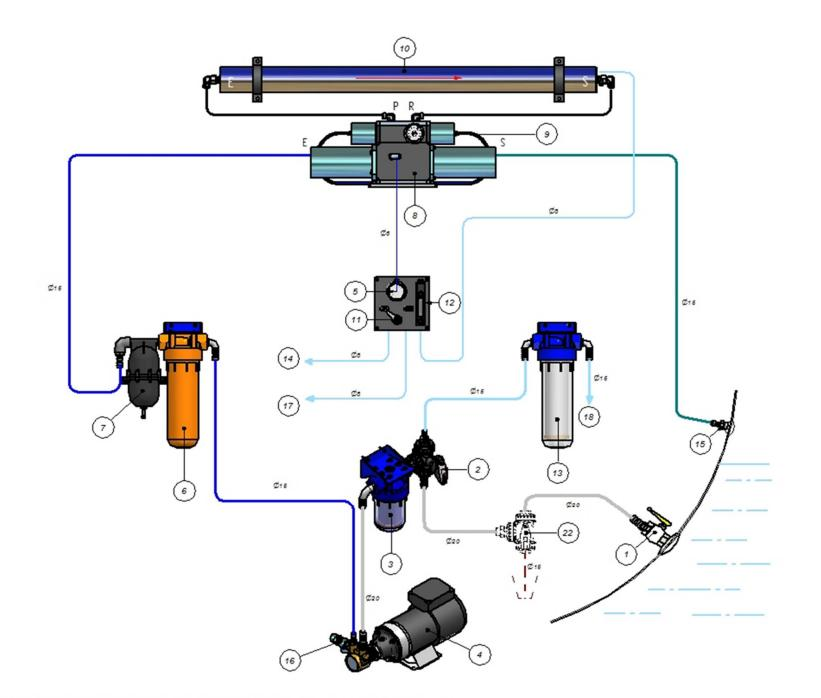
Carrer d'Horta 22 – 08203 Sabadell – Spain

www.eco-sistems.com

+34 647 219 510 export@eco-sistems.com

#### SPECS WATER-PRO MODULAR B-60

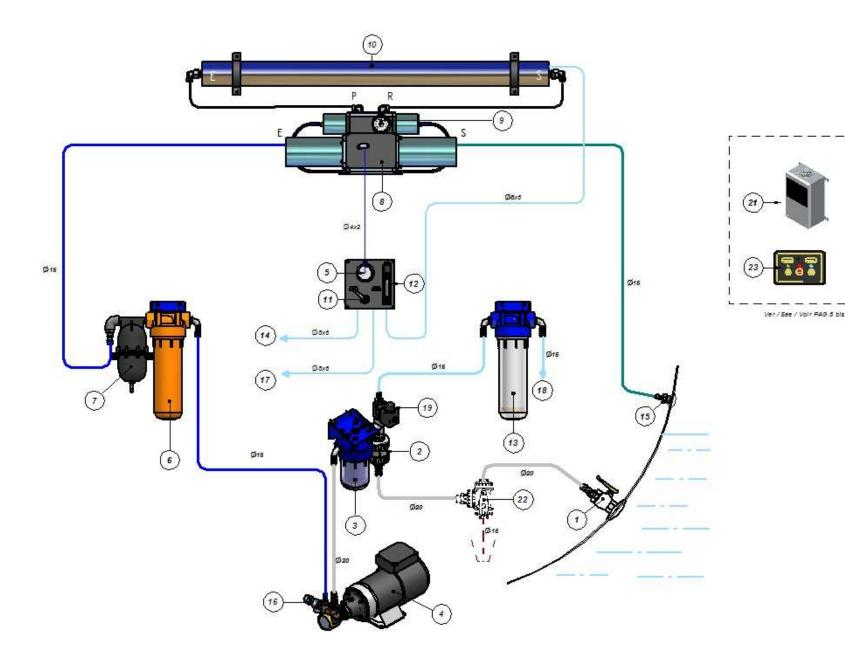
Installation, packing list, dimensions, and options



## WATER-PRO MODULAR B-60 INSTALLATION

#### **SYSTEM COMPONENTS**

- 1. Seacock valve to uptake the seawater
- 2. Three-way valve (production flushing)
- 3. Washable strainer filter
- 4. Low pressure booster pump
- 5. Low pressure gauge
- 6. 5 microns filter container
- 7. Expansion vessel
- 8. High pressure pump with energy recovery system
- ST-18/CERAMIC
- 9. High pressure gauge
- 10. R.O. Membrane and vessel
- 11. Three ways valve for the produced water
- 12. Flowmeter production
- 13. Anti Cl carbon filter
- 14. Produced water output to the tank
- 15. Brine discharge thru-hull
- 16. Pressure switch
- 17. Direct produced water output CONTROL
- 18. Boat freshwater input
- 22. (OPTIONAL) Three-way valve for wintering



## WATER-PRO MODULAR B-60 INSTALLATION WITH FRESH FLUSH


#### SYSTEM COMPONENTS

- 1. Seacock valve to uptake the seawater
- 2. Three-way valve (production flushing)
- 3. Washable strainer filter
- 4. Low pressure booster pump
- 5. Low pressure gauge
- 6. 5 microns filter container
- 7. Expansion vessel
- 8. High pressure pump with energy recovery system

#### ST-18/CERAMIC

- 9. High pressure gauge
- 10. R.O. Membrane and vessel
- 11. Three ways valve for the produced water
- 12. Flowmeter production
- 13. Anti Cl carbon filter
- 14. Produced water output to the tank
- 15. Brine discharge thru-hull
- 16. Pressure switch
- 17. Direct produced water output -CONTROL
- 18. Boat freshwater input
- 21. (OPTIONAL) Automatic fresh flush box
- 22. (OPTIONAL) Three-way valve for wintering
- 23. (OPTIONAL) Remote control for fresh flush system

### **WATER-PRO MODULAR B-60 PACKING LIST**



HIGH PRESSURE PUMP ST 18



HYDRAULIC CONTROL **PANEL** 




**BOOSTER PUMP** 



LOW PRESSURE FILTER SET



SEA STAINER SET



HOSE CLEAR BRAID Ø20



BLUE TUBE Ø15X22



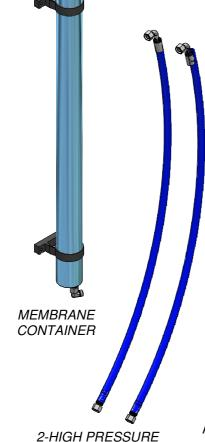
CARBON FILTER SET



BLUE TUBE Ø6X4




POLYAMIDE HOSE Ø4X2



HOSE

4 - HOSE CLAMP 16/27



10 - HOSE CLAMP 12/22





ADAPTER 1/2 BSP X 3/4 **BARB PVC** 

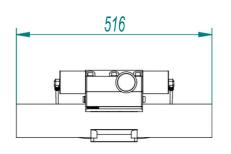


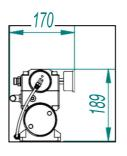
1/2 BARB PVC

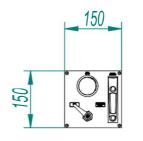


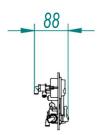
2-ADAPTER 1/2 BSP X

# WATER-PRO MODULAR B-60 PACKING LIST





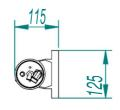




HIGH PRESSURE PUMP

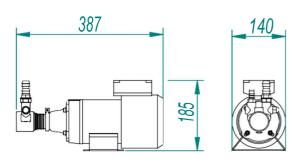
HYDRAULIC PANEL



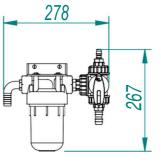


147

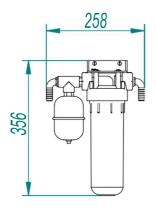
MEMBRANE CONTAINER SET



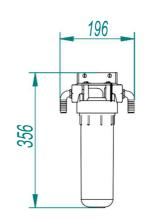
**BOOSTER PUMP** 

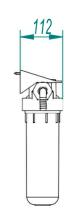












CARBON FILTER SET

## WATER-PRO MODULAR B-60 SPECS



#### **Electrical specifications**

- > 550 W Motor 12 V DC consumption: 25 Amps, 350 W\*
- > 550 W Motor 24 V DC consumption: 12,5 Amps, 350 W\*
- > 550 W Motor 220 AC consumption: 1,6 Amps, 350 W\*
- ➤ Average consumption per litre: 6,4 W\*

\*The consumption is estimated and might have some variation depending on the water temperature, salinity, and system installation.

#### Other specifications

- ➤ Booster pump minimum inlet pressure: + 0,05 bars
- ➤ Booster pump outlet pressure: 10 12,5 bars
- ➤ High pressure pump outlet pressure: 45 60 bars
- > Feed flow: 600 litres / hour
- ➤ Average effective production: 60 litres / hour (+/- 10%)
- ➤ Conversion: 10%
- > Rejected/permeated ratio: 9:1
- ➤ Membrane type: 1 membrane 25/40
- ➤ Sound test: 58-62 db

### WATER-PRO MODULAR B-60 COMPONENTS' WEIGHT

COMPONENTS	WEIGHT
High pressure pump	13 KG
Membrane container set	6 KG
Motor set	9 KG
Stainer filter set	1.2 KG
Low pressure filter set	1.5 KG
Carbon filter set	1.2 KG
Hydraulic panel	0.8 KG

#### **BASIC MODEL**

- Automatic pressure regulation
- Energy recovery high pressure pump
- **Manual fresh flush:** you would only turn a valve into the correct position to perform a fresh flush or pass into production mode.
- Hydraulic indicators: Flowmeter, low pressure gauge, high pressure gauge
- **Carbon filter** Included in the installation kit, filters the chlorine from the tank to perform a fresh flush.



#### Hydraulic control panel

This hydraulic control panel, included in the installation kit, allows to read the production and low pressure. Moreover, it is equipped with a three-way valve to send the produced water to the tank or to the kitchen.

### WATER-PRO MODULAR B-60 OPTIONS

#### Automatic fresh flush

With this option you can perform a fresh flush by only pressing a button. The kit includes a solenoid valve, carbon filter and a control panel.





#### Remote control

Start, flush, and stop the unit from an easy access point only available with automatic fresh flush option.

#### Wintering valve

This valve allows you to winterize your unit the easiest way possible.





#### Maintenance kit

In this kit you will find all the spares you need to for one year navigation.

It includes two microns filters, one rotary vane pump, one carbon filter and 250 g of membrane conservative.